# Enbridge's economic impact on Saskatchewan



At Enbridge, our goal is to be the first-choice energy delivery company in North America and beyond – and for 75 years, we've delivered the energy that fuels quality of life.

We move about 30% of the crude oil produced in North America, we transport nearly 20% of the natural gas consumed in the U.S., and we operate North America's largest natural gas utility by consumer count. We were an early investor in renewable energy, and we have a growing offshore wind portfolio.

• These activities deliver a variety of economic benefits to multiple Canadian provinces and **territories** – and these aspects of our operations also fuel people's quality of life, whether they're:

- well-paying jobs in towns and cities;
- **tax revenue** that can help build schools, hospitals and roads;
- procurement spending that stimulates local economies; or
- grants and volunteer labour for community-strengthening projects.

As the world's population grows, we'll need all forms of energy to meet rising global demand. As a diversified energy company, we are uniquely positioned to help accelerate the global energy evolution, and we're doing it in ways that are ethical, sustainable and socially responsible.

We also recognize the importance of a secure, reliable and affordable supply of energy, which we deliver every day through our core businesses.

The energy evolution requires a practical approach. That's why we're committed to lowering emissions while meeting growing energy demand; supporting our customers today while anticipating their needs tomorrow; and developing new energy sources while keeping energy costs in check..

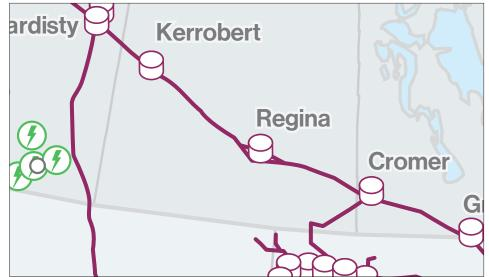
We're proud to deliver economic benefits in the Canadian provinces and territories, and the U.S. states, where we do business.



# Energy assets, operations and projects

Enbridge's operations, projects, and/or asset ownership interests in Saskatchewan include:

- The **Kerrobert Terminal** at Kerrobert, which is connected to our Mainline pipeline system and has a shell capacity of about 318,000 barrels.
- The Line 26 crude oil pipeline, which crosses through the southeastern corner of Saskatchewan as it travels 261 km (162 miles) from Berthold, ND to Cromer, MB, with an average annual capacity of 145,000 bpd.
- The Mainline system, which delivers more than 3 million barrels of crude oil every day and consists of five longhaul transportation pipelines across Saskatchewan (Lines 1, 2A, 4, 67 and 93).
- The **Regina Terminal**, along our Mainline system, which has a shell capacity of about 839,000 barrels.
- The Southern Lights diluent pipeline, which crosses Saskatchewan while travelling 2,560 km (1,591 miles) from Manhattan, IL to Edmonton, AB, delivering an average of 180,000 bpd of diluent.



For more detailed information on Enbridge's infrastructure, projects and/or community investment activity in Saskatchewan, please visit our online interactive map at **Enbridge.com/map**.

#### LEGEND

bpd – barrels per day Bcf/d – billion cubic feet per day Bcf – billion cubic feet NGL – natural gas liquids MW – megawatt

# 2024 economic benefits at a glance

#### **Our workforce**

Enbridge's people live and work in communities like yours as colleagues, neighbours and friends. Much of the salary earned by Enbridge employees is injected directly into the local and provincial/territorial economies.

We have a workforce of more than 16,000 people, primarily in Canada and the United States, with major Canadian offices in Calgary, Toronto, Edmonton and Chatham, ON.

	Saskatchewan	Canada
Permanent and temporary employees, and provisioned contractors, at year's en	<b>106</b>	8,532
Total wages paid to permanent and temporary employees	\$12.3M	\$910M

#### **Tax revenue**

Enbridge's presence in the community fuels quality of life through ongoing tax revenue. We pay property taxes on our pipelines and related facilities—such as terminals, storage facilities, pump stations, compressor stations, and energy generation facilities—as well as corporate income tax and other taxes, including carbon tax, payroll tax, fuel tax, and excise tax.

This revenue can be used for schools, infrastructure (roads and bridges), health and wellness, recreation, transportation and other services that help strengthen the fabric of the community.

	Saskatchewan	Canada
Property tax	\$32M	\$349.5M
Other taxes	\$2M	\$2.67B
Corporate income tax	\$2M	\$192.3M
Total		\$3.22B

#### Economic spinoffs\*

Enbridge's ongoing operations, and planned projects, continue to stimulate local and regional economies. Through procurement spending, we're helping to create indirect employment, support local businesses, and establish economic spinoffs.

Our capital expenditures include such items as pipe steel, equipment purchases and replacement, system integrity-related investments, and capital leases. Meanwhile, our operating and administrative expenditures include such items as maintenance costs, equipment leases, power consumption, and field personnel salaries and wages.

	Saskatchewan	Canada
Capital expenditures	\$60M	\$2.17B
Operating and admin expenditures	\$329M	\$3.41B

\* All amounts are based on annual forecasting estimates which, while reasonably accurate, may not align precisely with procurement spending totals reported elsewhere by Enbridge and may not reflect actual amounts spent.

#### **Community investment**

Enbridge is committed to supporting and strengthening the communities near our pipelines and facilities, and being a good neighbor is very important to us. Every year across North America, we support thousands of not-for-profit agencies whose initiatives align with one or more of our three focus areas—health and safety, environment, and community.

- Our Enbridge Fueling Futures program, launched in 2021, has unified our approach to corporate citizenship and the ways we energize communities through corporate donations and strategic partnerships, sponsorships, and a robust employee volunteering and giving program.
- Enbridge's various employee-driven **United Way** campaigns from across the U.S. and Canada help sustain community outreach, poverty reduction, and educational initiatives being coordinated by United Way chapters near Enbridge's projects and operations. Our United Way campaign totals include employee donations, special events, and corporate matching.
- In 2024, through our Safe Community First Responder
  Program, we donated \$1.5 million to 109 Canadian emergency responder organizations located near Enbridge's projects and operations; these donations are earmarked for safety equipment, professional training or safety education programming that keeps communities safe.

00 \$13.6M

	North America
United Way	\$5.7M

### **A leader in** energy delivery

Enbridge is North America's premier energy infrastructure company, transporting about **30%** of the crude oil produced in North America and moving about 20% of all natural gas consumed in the United States.

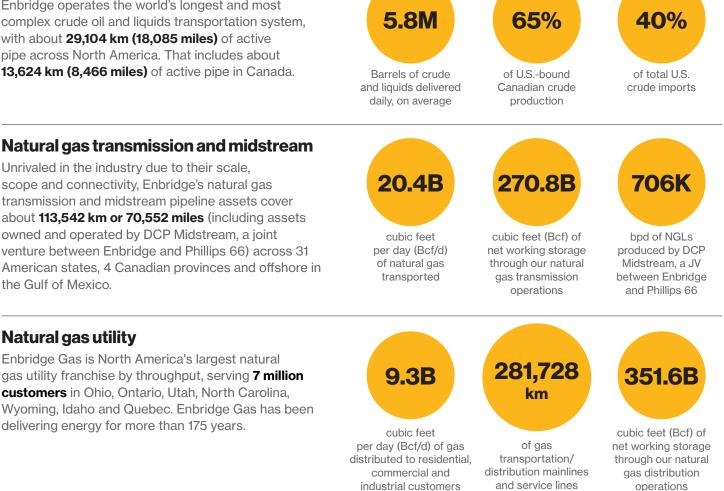
#### **Liquids pipelines**

Enbridge operates the world's longest and most complex crude oil and liquids transportation system, with about 29,104 km (18,085 miles) of active pipe across North America. That includes about 13,624 km (8,466 miles) of active pipe in Canada.

#### Natural gas transmission and midstream

transmission and midstream pipeline assets cover about 113,542 km or 70,552 miles (including assets owned and operated by DCP Midstream, a joint venture between Enbridge and Phillips 66) across 31 American states, 4 Canadian provinces and offshore in the Gulf of Mexico.

#### Unrivaled in the industry due to their scale, scope and connectivity, Enbridge's natural gas

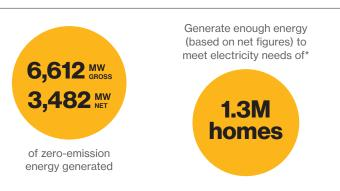


#### **Renewable energy**

delivering energy for more than 175 years.

Natural gas utility

Since 2002, we've committed about \$12 billion in capital to renewable energy and power transmission projects currently in operation or under construction. Our green energy portfolio includes 23 wind farms, 13 solar energy operations and 1 geothermal project, and we're expanding our presence in European offshore wind.



\* Estimated numbers of households powered calculated using regional energy consumption data: Energy Consumption – U.S. homes and Energy Consumption - Canadian homes.

### The big picture: Connecting supply with demand

Enbridge is a global energy infrastructure leader. Our diversified assets are balanced between natural gas and oil, connecting key supply basins and demand markets across North America.

